

3/4" Drive Adjustable Click-Type Torque Wrench

TQR600E \$895.00

- 200-600 ft. lbs. torque range and 49" length
- Sealed ratchet head is virtually maintenance free
- Thumb screw-type adjustment is faster than cycling through a micrometer
- Guard prevents setting from being changed accidentally
- Cushion grip handle provides comfort and control
- Non-reversible design for measuring torque in a clockwise direction only
- Disassembles to 3 pieces for storage/transport (includes plastic case)



# 3/4" Drive Adjustable Click-Type Fixed Head Torque Wrench QD4R600 \$799.95 \$719.95

- 120-600 ft. lbs. torque range and 43" length
- Provides consistently accurate readings to ±4% clockwise and ±6% counterclockwise from 20% of full scale to full scale
- Sealed ratchet head is virtually maintenance free
- Cannot be accidentally disassembled if wound down past scale



#### **Sealed Ratchet Heads**

*L872* (3/4" Drive) \$259.95 **\$233.95** 

*L873* (1" Drive) \$459.95 **\$413.95** 

L872RM \$111.00 \$99.90

• 3/4" Drive 36" Knurled

L53HB \$139.00 \$125.10

• 1" Drive 29" Plain



SGD10BR \$33.25 **\$29.95** 

1872

• Hex bolster allows a wrench to be used for added torque

#### Pliers Adjustable Wrench

1/2" Drive 36" Breaker Bar SN36 \$182.00 \$163.80

PWZ \$115.00 \$103.50

• 3 1/2" Jaw Capacity

#### 1/2" Drive Dual 80® Technology Based Ratchets

- Dual pawl design with patented sealed head
- 7 teeth in contact with gear to provide strength and durability
- Up to 25% less ratcheting arc to engage the next gear tooth
- Built for strength, precision and durability

#### Standard Handle

S80A (Standard) \$149.95 \$134.95 SR80A (Quick Release) \$164.95 \$148.45 SL80A (Long) \$164.95 \$148.45 SLF80A (Extra Long) \$209.95 \$188.95 SLX80A (Extra Long, Locking) \$229.95 \$206.95

#### Soft Grip Handle

SHLF80A (Extra Long) \$224.95 \$202.46 SHRLF80A (Extra Long, Quick Release) \$234.95 \$211.45



**Spring Tools \$20.65 \$18.60** 

SPRG625R (Red) SPRG625G (Green) SPRG6250 (Orange)

 Deep "V" and "C" grooves for pushing/ pulling springs

Tire Valve Tools \$16.70 \$15.00

TR107AR (Red) TR107AG (Green) TR107AO (Orange)



### Combination Square w/ Protractor & Center Head

**SN36** 

COMBOSQ3 **\$346.00** 

- Reversible Lock Bolt, Scriber, Spirit Level in both Square Head and Protractor Head
- Includes hard case with foam insert



**2" - 6" Dia. Dial Bore Gauge** *GA2-6B* \$303.00 \$272.70 • Features 11 contacts (.0005" grad.)

NDD118BO (9/16" Orange handle)

\$24.95 **\$22.45**NDD1 20RV (5/8" Vellow handle)

NDD900B \$179.95 \$161.95

• Includes sizes 3/16"-1/2"

Individual Nut Drivers

• Color coded handles for easy I.D.

**Nut Drivers Set** 

NDD120BY (5/8" Yellow handle) \$25.95 \$23.35

Blue-Point®

Blue-Point®
9" Aluminum
Lighted Level
7L900L \$34.00 \$30.60

6" Dial Caliper



Limited quantities. Participating Representative only. Offer expires October 31, 2015. Offer cannot be combined with any other trade in or discount. \* Extended Credit (EC) payment example is based on: the purchase price less a trade-in or cash down payment in the amount stated below the payment example with the stated number of payments to be made, and example time price differential charge of 19.8%/yr (may be higher or lower based on credit approval and/or state). Weekly payments are subject to business credit approval. Taxes and costs of financing, e.g. UCC costs extra. See important credit notice on back cover for additional terms and conditions.



#### **Speed Open End / Ratcheting Box End Metric Wrench Set**

SRXRM710 \$412.40 \$371.15

- Speed open end provides quick, ratchet-like action
- Flank Drive® wrenching system on box end provides up to 15-20% more turning power with less risk of tool or fastener damage
- Up to 80 gear teeth for minimal movement in tight areas

4-Piece Ratcheting Box End

• 12-Point wrench set includes 10, 13, 15

XDHRM604 \$250.25 \$225.25

Flank Drive® & Flank Drive®

increased clearance

conventional wrench Flank Drive® Plus

Flank Drive®

**Plus Combination Wrenches** 

• 12-point box end is set at 15° offset for

• Flank Drive® grips the flats, providing

SOEX34 (1-1/16") \$91.25 \$82.15 SOEX36 (1-1/8") \$109.00 \$98.10 SOEX38 (1-3/16") \$112.00 \$100.80 SOEX40 (1-1/4") \$123.00 \$110.70

OEX34B (1-1/16") \$83.25 \$74.95

OEX36B (1-1/8") \$101.00 \$90.90

OEX40B (1-1/4") \$117.00 \$105.30

OEX42B (1-5/16") \$118.00 \$106.20

*OEX48B (1-1/2")* \$154.00 \$138.60

up to 20% more turning power than a

**Metric Wrench Set** 

and 17 mm sizes

#### **Heavy Duty Striking Pry Bars**

- Crown handle protects from off-center hammer strikes
- 10" handle for two-handed grip

30" Pry Bars \$134.00 \$120.60 SPBH30R (30" Red) SPBH300 (30" Orange) SPBH30G (30" Green)

48" Pry Bars \$178.00 \$160.20 SPBH48R (48" Red)

SPBH480 (48" Orange) SPBH48G (48" Green)

54" Pry Bars \$198.00 \$178.20

SPBH54R (54" Red) SPBH540 (54" Orange) SPBH54G (54" Green)



### **Punch & Chisel Set**

PPC710BK

\$227.95 **\$205.15** 

**Deep Hex** 

 Includes assorted center, pin, starter, and flat punches and chisels in kit bag



### Pin Punch Set

PPCL60BK \$175.00 **\$157.50** 

Includes sizes

1/8" to 5/16"



OEX34B

#### **Brake Slack Adjuster Set**

<del>\$79.95</del> **\$71.95** 



# BT4651

• Use on Rockwell and Arvin Meritor slack adjusters



### **Basic Heavy Duty Bushing Driver Set**

A158B \$249.00 \$224.10

• Includes eight basic adaptors for servicing bushings on trucks, tractors and buses



### **Complete Heavy Duty Bushing Driver Set**

A257 \$929.00 \$836.10

• Includes large driver handle, large driver nut and

#### **Truck Anchor** Pin & Bushing **Press Kit**

TAP1 \$346.95 \$312.25

• Designed to remove brake anchor pins & bushings without removing wheel hubs on 16-1/2" Q type S-cam tractor & trailer brake systems from Dana Spicer®, Arvin Meritor® (Rockwell®), Eaton®. Timken® & Fruehauf® vehicles

#### Truck Wheel **Seal Removal Tool**

SRT1 \$147.95 \$133.15

- Remove seals intact without damaging the bearings
- · Use on steering, drive and trailer wheel seals

### **Bearing Separators**

CJ951 (4-1/2") \$224.00 \$201.60 CJ952 (6-1/8") \$384.00 \$345.60

C/953 (8-3/4") \$1,070.00





#### **Gear Puller Set**

Cl2002 \$609.90 \$548.91

- Makes any of ten different pullers
- For use on timing gears and carrier side bearings
- 6 to 10 ton capacity



27 large adaptors (sizes 1-5/16" thru 2-15/16")

Limited quantities. Participating Representative only. Offer expires October 31, 2015. Offer cannot be combined with any other trade in or discount. \* Extended Credit (EC) payment example is based on: the purchase price less a trade-in or cash down payment in the amount stated below the payment example with the stated number of payments to be made, and example time price differential charge of 19.8%/yr (may be higher or lower based on credit approval and/or state). Weekly payments are subject to business credit approval. Taxes and costs of financing, e.g. UCC costs extra. See important credit notice on back cover for additional terms and conditions.



1" Drive Air Impact Wrenches

IM1800 \$1,125.00

IM1800L (6" anvil) \$1.125.00

- . 1,800 ft. lb. max. torque output
- 5,500 free speed RPM
- 3 position speed control
- Full power reverse



#### Blue-Point® 1" Drive **Impact Air Wrench**

AT1300A \$1,745.00

- 3,000 ft. lb. max. torque output
- 4,000 free speed RPM
- Pin clutch style impact mechanism



**Blue-Point** 3/4" Drive **Air Impact Wrench** AT670 \$660.00 \$594.00

• 1,050 ft. lbs. max. torque

Snap-on



- Lightweight (2.8 lbs.) with slim-style nose
- 325 ft. lb. of max. torque
- 9,500 free speed RPM



### Blue-Point 1/2" Drive Air Ratchet

AT705B \$245.00 \$220.50

1/2" Drive 3/4" 6-Point

**Extra Deep Impact Socket** 

• Delivers 50 ft. lb. of maximum torque



#### 3/4" Drive Air Impact Wrenches

MG1250 (Regular Anvil) \$905.00 MG1250P (Pinned Anvil) \$905.00 MG1250L (3" Anvil) \$905.00 MG1250XL (6" Anvil) \$905.00

• 1,200 ft. lb. max. torque output

1" & 3/4" Drive

1" & 3/4" Drive

**Impact Sockets** 

**Budd Wheel** 

**Deep Impact Sockets** 

SIMML333 (1" Drive) \$91.25 \$82.15

SIMML332 (3/4" Drive) \$79.50 \$71.55

• 1-1/2" Hex & 13/16" square dual opening

BWD483 (1" Drive) \$129.95 \$116.95

BWD482 (3/4" Drive) \$98.60 \$88.75

33mm 6-Point

• 6" length

1/2" Drive

12-Point **Socket Sets** 

Deep Impact

312SIMDM (Metric) \$388.45 \$346.60

• 12-Piece set includes sizes 15-25 & 27 mm

MG725P

MG725L

1/2" Drive Air

MG725 \$490.00

**Impact Wrenches** 

MG725P (Pinned Anvil) \$490.00

MG725L (3" Anvil) \$490.00 • 810 ft. lbs. max. torque

312SIMDM

• 13-Piece includes sizes 1/2" to 1-1/4"

• Ideal for use on transmission bellhousing

bolts, transaxle and suspension service

1/2" Drive Locking Impact

**Socket Extension Set** 

303IMXL \$182.00 \$163.80

Pull back collar for fast & easy

• Includes sizes 3-1/2", 5" and 10"

attachment of sockets

313SIMD (Standard) \$420.00 \$378.00

#### 1/2" Drive Specialty **Impact Sockets**

S6224 \$57.95 \$52.15

### **Spicer Drive Impact Socket**

S6260 (1/2", 12-Point) \$52.95 \$47.65

• 8" length for removing spicer drive shaft bolts found on Kenworth, Peterbilt and other applications

• 6" length for trucks using the 30/30 spring brake chamber

#### **Head Bolt Impact Sockets**

S6160 (12mm, 12-Point, 8" length) \$53.75 \$48.35 *S6194* (12mm, 12-Point, 4-1/8" length) \$48.00 \$43.20

• Reaches past cam and rocker assembly to service head bolts

#### **U-Joint Strap Bolt Impact Socket**

S6213 (13mm, 12-Point) \$51.95 \$46.75

• 8" length for removing U-Joint strap bolts found on Volvo, Mack and other applications

#### **Driveline Impact Socket**

S6197 (1/2", 12-Point) \$44.95 \$40.45

• For Kenworth / Peterbilt drivelines

### 3/4" Drive 3/4" 12-Point Thin-Walled Impact Socket

IMFDL242 \$58.25 \$52.40

• Removes head bolts on Caterpillar C12, C15, C16 & 3406E

3/4" Drive 19mm **Hex Bit Socket** LAWM19E \$67.25 \$60.53



#### 3/4" Drive TORX® **Impact Sockets**

T802E (T80) \$62.00 \$55.80

• For Meritor® brakes

#### 1/2" Drive **6-Point Impact Swivel Socket Sets**



307/PLMY (Metric) \$449.25 \$404.33

• Includes sizes 14-15, 17, 18, 19, 21 and 24 mm

307IPLY (Standard) \$423.75 \$381.38

• Includes sizes 9/16"-3/4", 7/8"-15/16", & 1-1/8"

#### 3/8" Drive Snap Ring Retention **Socket Extensions Set**

204IMXA \$96.75 \$87.08

• Includes sizes 1-3/4", 3", 6" & 11"



#### 3/8" Drive **Hose Clamp Socket Set**



204FIHC \$92.20 \$82.98

- Sizes 7/16", 1/2", 8 & 10 mm
- For extra long band clamps found on Freightliner®, Peterbilt®, Kenworth®, International®, Caterpillar® Acert® and Cummins® ISX engines

3/8" **Drive** 12-Point **Shallow Swivel Impact Socket** IPDF12A

\$40.00 **\$36.00** 

• Full 30° swivel action



• Low profile 2" length for starter bolts found on International, Caterpillar and Cummins engines

# PNEUMATIC POWER TOOLS | 5



### Crud Thug® Removal Air Tool

PT280THUGA \$530.00

- Quickly remove seam sealers, rust, paint etc.
- · Adjustable exhaust
- 10-position power/speed regulator
- Includes 1 fine wire wheel and 1 coarse wire wheel



### **Heavy Duty Air Die Grinders**

PT400 **\$279.00** 

PT400L (3-3/4" Long Shaft) \$310.00 PT410 (3" Right Angle) \$330.00

- 1.0 HP with 23,000 free speed RPM
- 3-3/4" steel shaft for extra reach

#### 3" Air Cut-Off Tool

PT430 **\$269.00** 

• 1 HP with 25,000 free speed RPM



### 3" Air **Cut-Off Tool** PT250A \$249.00

• 0.5 HP with 22,000 free speed RPM

• 10-position power/speed regulator

**Right Angle** Air Cut-Off Tool PT490 \$365.00

- Instinct® side handle
- 1 HP with 12,000 free speed RPM



#### **Blue-Point®** 4" Reversible Air Cut-Off Tool

AT154RA \$299.95 \$269.95 • 0.7 HP with 13,000 free speed RPM

• 14.3" overall length for extended reach





PT200A (Straight) \$259.00 PT200AL (10" Extended) \$289.00 PT210A (Right Angle) \$310.00 • 1/2 HP / 22,000 free speed RPM

#### **Right Angle Air Die Grinder** PT450 (4-1/2")

**Air Die Grinders** 

- 4-1/2"
- 12,000 free speed RPM
- Features Instinct® side handle



#### **Blue-Point®**

1/4" Right Angle Mini Air Die Grinder

AT109 \$139.00 \$125.10

• 0.02 HP with 20,000 RPM

#### Reciprocating Air Saw w/ Dual-Chuck PTS1000 **\$309.00**

• 10,000 free speed SPM

- Accepts both standard/reciprocating saw blades
- Cuts 1/8" (3mm) thick mild steel



### Blue-Point® Reciprocating Air Saw

AT192A \$192.00 \$172.80

- 0.25 HP with 11,000 free speed SPM
- Adjustable blade guard to control cutting depth
- Includes one each bi-metal blades: 18TPI, 24TPI and 32TPI





### Air Hammer Bit Set

PHG1055K

\$218.00 **\$196.20** 

• Set includes double bladed panel cutter, drift punch, flat chisel, round hammer and tapered punch



• Reversible variable speed trigger for more controlled, precise drilling



#### Blue-Point 3/8" Right Angle Air Drill AT811 \$233.00 \$209.70

• Reversible drill features 0-55 in. lbs. torque

- 0.25 HP with 1,320 free speed RPM



**Blue-Point®** 6" Orbital Palm Sander

AT406C \$159.00 \$143.10

- · Lightweight and durable
- 0.25 HP with 12,000 free speed RPM



EEHD184040 (Starter Kit) \$3,349.99

- Essential maintenance and repair functions: Read & clear fault codes, access trip data to monitor vehicle & driver performance, create health reports, graph live data to verify performance and find tough problems and capture/playback live data recordings. convenient for road tests
- Coverage for engines, transmissions, ABS, instrument cluster, emissions, and more
- 8-1/2" touchscreen automatically adjusts brightness for indoor/outdoor use
- View, save & share results via HDMI, SD memory card, WiFi, Ethernet port & USB port
- Starter Kit includes 8 ft data cable, 16-pin J1962 OBDII adapter, 9-pin Deutsch adapter, 6-pin Deutsch adapter, fault code guide book, lithium-ion battery, 120V AC power adapter and carrying case with cushioned foam organizer



#### **PRO-LINK® Ultra Premium Software**

• Individual software suites

#### CAT® Ultra Software

EEHD864024 (ACERT® '03 - '09) \$999.99 EEHD864027 (Electronic '90 - '03) \$842.99 Navistar Maxxforce® Ultra V3 Software EEHD865009 \$874.99

EEHD865048U (Update) \$574.99

#### LMT 2014 Ultra Software

EEHD865048 (Full Suite) **\$1,025.00** 

#### Detroit Diesel® Ultra Software

EEHD864015 (DDEC (II, III, IV and V) Engines '87-'06) \$825.99 EEHD864018 (DDEC 6, 10, 13 /Series 60®/MBE Engines '07-'13) \$926.99 EEHD864031 (MBE Engines: '01-'06 pre-EPA, '07 MBE 900 & 4000 systems) \$449.99

Additional engine, transmission and brake software also available.





#### **Digital Camera Videoscopes**

BK8000 (Wireless) \$1,140.00 BK6500 (Wired) \$850.00

- Features 4.3" diameter touch-screen
- Straight or 90° angle viewing with 36" dual imager
- Powered by rechargeable lithium batteries
- Capture digital video and images with internal memory or SD card
- 3-MP rear-view camera (BK8000 only)
- Transfer data to PC with USB port



#### Digital Imager BK8000-55

#### <del>\$290.00</del> **\$263.90**

- 5.5 mm, Dual View, 36" L
- · Gets into much tighter spaces than standard 8.5mm imagers
- For use with BK5600, BK6500 and BK8000



#### Leak Detector/ **EVAP Smoke Machine**

\$16.33\* EELD100A FR WEEK • 104 WEEKS \$1,399.99

- · Diagnostic Smoke® technology for **EVAP** testing
- Can diagnose 8 of the top 10 emission DTC codes
- UltraTraceUV® non-contaminating dye solution pinpoints leaks smoke alone can't

### 2,250 Watt Power Inverter

EEPI2250 \$535.00 \$481.50

- Delivers 2,250 W of continuous power and 4,500 W peak power to run a wide variety of tools, electronics and appliances
- Hard-wire into tow trucks, construction, fleets and military vehicles





#### Manual-**Ranging Meter** EEDM503D

\$172.00 **\$154.80** 

- Dial selectable ohms, AC/DC volts, AC/DC amps and diode functions
- Economical value with a great feature set



#### **Elite True RMS Auto-Ranging Meter**

EEDM596EK \$589.99 \$530.95

- True RMS with color display
- Measures AC/DC volts, AC/DC millivolts, ohms, continuity. diode, microamps, milliamps, amps, hertz, capacitance and temperature
- Built-in automotive inductive pick-up for tach, duty cycle, dwell and pulse width tests



## **Modular Test Leads Kit**

MTTL800 \$171.00 \$153.90 · Includes back probes, modular

test leads, crocodile clips, piercing probes, grabbers, modular prods, springhooks in travel pouch



#### **Backprobes** MTTL7005PK \$39.75

 Color coded for easy identification

## **DIAGNOSTICS & LIGHTING**



#### D-TAC™ Elite Diagnostic Tester & Charger EECS306C \$3,899.99

- The D-TAC Elite features a 6/12 volt diagnostic charger, 12/24 volt battery, starting and charging system tester, engine starter and 60 amp maximum flash-reprogram
- DMM and cable voltage drop tester (with optional EECS306-4 Lead Set sold separately) tests low volt automotive, amps, ohms, diode and basic oscilloscope
- MicroVAT top analyzer can be removed to diagnose other vehicles during diagnostic charge session
- Features printer with customizable shop info
- 3.5" large full color 1/4" VGA display, color icons and test result graphics



#### **D-TAC** Elite Cover EECS306C-CVR

\$91.50 \$82.35

 Optional protective vinyl cover for D-TAC



- EEBC400F(12 & 24 Volt) \$649.99 \$584.95 • Fully automatic microprocessor-controlled operation,
- 20-second crank time plus a manual mode • For manual / automatic charging of standard automotive, deep-cycle, AGM, and gel batteries
- The EEBC400 has 4/10/50 Amp charging rates for automotive shops
- The EEBC400F has 4/10/25 Amp charging rates for truck fleets and industrial vehicles





#### **Battery System Testers**

EECS350 (Enhanced) \$429.99 \$386.99 EECS750 (Advanced) \$979.99 \$881.99

- Superior accuracy with CCA required input and conductance technology for rendering battery, starter and charging system status
- Tests batteries from 100-2000 CCA (see chart)
- Displays battery condition, voltage and more
- Features cable integrity technology and reverse polarity protection
- Select from 7 languages for on-screen commands & reports

	Enhanced	Advanced	
Model	EECS350	EECS750	
Display	LCD backlit (3.1")	Color (3.5")	
Communication	IR	IR, USB	
Clamps	Medium	Large	
Cable length	4' Fixed	10' Replaceable	
CCA Range	100-1,700	100-2,000	
Volts	6/8/12	6/12/24	
Rating Systems	SAE, EN, IEC, DIN, JIS	SAE, EN, IEC, DIN, JIS	
Battery Types	Standard, AGM, EFB	Standard, AGM, EFB	
Battery Packs	No	Yes Series/Parallel	
Display % of CCA	•		
Displays State-of-Charge Graph	•	•	
<b>Detects and Displays Bad Cell</b>	•	•	
<b>Poor Connection Detection</b>	•	•	
Post Adaptors	•	•	
Surface Charge Warning		•	
Printer	Optional IR or PC	Integrated	
<b>Custom Shop Info on printouts</b>	•	•	
System Test	Starting/charging/ ripple/voltage	Menu driven routine w/ ripple detection and graph	

#### Lithium-Ion Rechargeable LED Flashlight ECF990R \$249.95 \$224.95

- · Shock-proof and water-resistant aluminum
- 3.7 Volt, 2200mAh, 540 Lumens, 728' range

### Blue-Point® USB Rechargeable **Shop Light**

- 350 lumens light output
- · Lithium-ion battery provides 3 hours run time
- Features 180° hinged magnetic base plus top hook and includes USB cord and wall charger ECFBP6 \$99.95 \$89.95



• 540 lumens light features hook, high impact housing and 10-minute low battery indicator

· Battery and charger not included



### Lithium Rechargeable Shop Light

- ECFBARLED \$135.00 \$121.50
- · Bright, 500 Lumen output with 2 power levels • 3.7 V Lithium-ion battery

## 90-LED Underhood LED Light

CTLUH761 \$179.95

- 800 lumens, ultra bright light features high-impact housing and light tube, expandable 81" clamp, hook with peg and 10-minute low battery indicator
- · Battery and charger not included



**LED Floodlight** 

ECFLOOD \$207.00 \$186.30

- 2,500 Lumens from 70 high output SMD LEDs
- Rubber-edged aluminum frame
- IP65 resistant to water and dust infiltration
- 25' (7.6m) cord for excellent reach

#### 18 Volt Lithium 1/2" Drive **Impact Wrench**

CT8850 \$719.95

- 600 ft. lbs. torque with variable speed digital switch
- · Built-in LED light
- Includes two 18 volt batteries, charger and tote

#### **Quick Change Chuck Version** CT8850QCDB \$379.95

- 7/16" hex quick change chuck
- Tool body only (no batteries included)



#### 18 Volt Ni-Cad 1/2" Drive **Impact** Wrench

## CT6818 \$599.95

- 500 ft. lbs. torque with variable speed digital switch
- Built-in LED light
- Includes two 18 volt batteries, charger and tote



#### 14.4V Micro-Lithium Screwdriver

CTS761 \$359.95

- 150 in. lbs. torque output
- 1,400 RPM
- 1/4" hex capacity
- 2-speeds, 9-position clutch and built-in LED light
- Includes two batteries, charger and tote



#### 18 Volt Lithium 3/8" Drive **Impact Wrench**

CT8810A \$619.95

- 325 ft. lbs. bolt breakaway torque
- 230 ft. lbs. tightening torque
- Built-in LED and battery fuel gauge
- Includes two batteries, 4.0 Ah charger and tote

#### **Quick Change Chuck Version** CT8810AOCDB **\$279.95**

• 1/4" hex quick change chuck

18V

Monster-Lithium

CTRS8850 \$589.95

**Reciprocating Saw** 

• Tool body only (no batteries included)

• Includes one battery, charger and tote



- 180 ft. lbs. torque with variable speed digital switch
- Built-in LED light
- Includes two 18 volt batteries, charger and tote



#### 14.4V 3/8" Drive **Micro-Lithium Ratchet ENJOY THE FREEDOM OF WORKING WITHOUT AN** AIR SOURCE!

CTR761B \$389.95

- 40 ft. lbs. torque output at 275 RPM
- Features a built-in LED light, battery fuel gauge, variable speed trigger
- Includes battery, charger and case



• 3.000 strokes per minute & 1/2" stroke length • Features dual chuck mechanism, adjustable depth guide, integrated LED light and LED battery gauge indicator

14.4 Volt Micro-Lithium

• 150 in. lb. torque, 9-position clutch, battery fuel gauge, and 3/8" keyless chuck

**Cordless Drill** CDR761A \$359.95

· Includes two batteries.

charger and tote



• Features 2,400 strokes per minute and a fast 60 minute charge time

#### 18V Monster-Lithium Grinder

CTGR8850DB \$479.95

- 8.000 free speed RPM
- 4.5" or 5" wheel size with 7/8" arbor
- Tool only (no battery)



- max torque
- 1/2" chuck with carbide jaws
- Built-in LED light
- 2 speed 22-position clutch • Includes two batteries, charger and tote



### Thunderbit®/High Speed Steel Jobber Length 135° Split Point Drill Bit Sets

DBTB129 \$272.00 \$244.80

- 135° split points for easier drill starting without the need for center punching
- 29-Piece set includes sizes 1/16" to 1/2"





14.4V

Limited quantities. Participating Representative only. Offer expires October 31, 2015. Offer cannot be combined with any other trade in or discount. \* Extended Credit (EC) payment example is based on: the purchase price less a trade-in or cash down payment in the amount stated below the payment example with the stated number of payments to be made, and example time price differential charge of 19.8%/yr (may be higher or lower based on credit approval and/or state). Weekly payments are subject to business credit approval. Taxes and costs of financing, e.g. UCC costs extra. See important credit notice on back cover for additional terms and conditions.

# SHOP EQUIPMENT



#### Blue-Point® Diesel EGR & **Induction Cleaning Tool**

EEDF400 \$899.99 \$854.95

- Safely cleans the diesel EGR circuit, coolers, intake, injectors, turbo charger and fuel system
- Increases cetane & enhances fuel atomization for more complete combustion
- Lowers emissions, smooths rough idle, improves fuel economy and performance
- Optional adaptors available for Ford®, Duramax®, Mercedes®, Cummins®, Isuzu®, BMW®, Audi® and VW® engines
- Cleaning solution required sold separately

#### **Diesel EGR & Induction Cleaner**

EEDF400-EGR \$199.99 \$179.99

• Twelve 32 oz. bottles

#### **Diesel Fuel Injection Cleaner**

EEDF400-INI \$99.99 \$89.99

• Twelve 12 oz. bottles

#### **Large Truck Cooling System Adaptor Set** SVTA6100

\$324.00 **\$291.60** 

 Combine with SVTS263A to provide virtually 100% truck coverage



<del>\$253.00</del> **\$227.70** 

- · Use shop air to test for leaks
- Sensitive pressure regulation allows safe testing of both small and large systems

#### **Aluminum Hose** Nozzle

NOZZLEPG2

\$69.95 **\$62.95** 

• 2-way shut-off allows spray pattern to remain the same when turning on/off





• Straight & 90° for 11.8mm & 16mm fuel lines





EEDF501 \$399.99 \$359.95

• Includes male Compucheck test port for installation in vehicles without Compucheck test ports

## Wheel-A-Matic Magnetic **Wheel Alignment Gauge**

•5 & 10" Legs, 11" & 17" pointers

· Pointers are adjustable to hub height

**Wheel-A-Matic Scribe Type Toe Gauges** 

WAM0684 \$651.30

WAM0517 \$422.10

- Camber: +8 degrees to -8 degrees
- Caster: +14 degrees to -6 degrees



#### Wheel-A-Matic **Turntable Set**

WAM1100 **\$1,926.50** 

14" dia., 10,000 lbs. per wheel capacity



#### **Fuel Pressure Test Set** for Ford Power Stroke®

**Engines** EEDF502

\$397.00 **\$357.50** 

• Helps prevent a lean condition that may cause burning of injectors or scorched cylinders

# **Fuel Pressure Test Set**

EEDF500 \$344.00 \$309.50

- Test diesel fuel pressure and vacuum on GM® 6.6L Duramax engines
- Includes compound gauge with a 0-15 psi (0-100 kPa) pressure plus 0-30 in Hg vacuum scale and a protective rubber boot

# for *Duramax* Engines

### 0-800 PSI Diesel **Compression Gauge**

EEPD500 \$221.00 \$198.90 • 9 to 800 PSI (0 to 5,500 kPa)

- Includes 18" hose with release valve



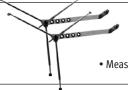
GA359 \$46.95 \$42.25 · Access hard to reach inner tandem wheels

• Tilt lock feature locks onto the valve

#### **Wheel-A-Matic Truck Front Slip Plate Set** WAM1841 \$580.40

 Allows unrestricted movement of front tires to make accurate adjustments





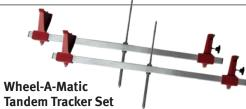
### Wheel-A-Matic **Tandem Tracker Set**

WAM1888L **\$172.00** 

• Measures tracking of tandem axels

### **Wheel-A-Matic Trailer Kingpin Extension** WAM1889 **\$258.60**

• Makes fast, accurate measurements from the kingpin center to the trailer tandems



WAM1890 \$395.75

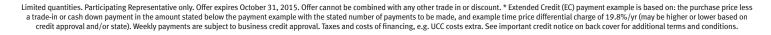
• Use with WAM1889 to measure tracking of tandem axles



# Tandem Axle Spacing Caliper

WAM1891 **\$205.80** 

• Check spacing between axles of tractors and/or trailers



# 10 SHOP EQUIPMENT



350A "Muscle MIG" Welder MM350XL \$4,915.00



270A "Muscle MIG" Welder MM250SL **\$3,760.00** 



220A MIG Welder MIG220 \$2,535.00

Snap-on® MIG Welders have higher duty cycles at maximum amperage for longer continuous weld times and performance that surpasses the competition.

- Wire feed assembly features 800 in./ min. delivery for consistent wire speeds
- · Capacitor bank and diode set deliver consistent voltage and industry-leading smooth-arc characteristics
- All-copper wound, tapped transformer features Nomex® insulation and bolted laminations to provide precise voltage control and repeatable welds



Specifications	MM350XL	MM250SL	MIG220
Weld Amps	350	270	220
Single Pass Thickness	7/16"	3/8"	5/16"
Detatchable Feeder	Yes	Yes	No
Duty Cycle Rating	300A-100%	185A-100%	185A-60%
Input Voltage (A/C)	208/230	208/230	208/230
Optional TIG Pack	FLEXTIG25	FLEXTIG25	CKSTP2125A
Optional Aluminum Spoolgun	MHG5B	MHG5B	MHG5A
Cart Included	Yes	Yes	Yes



#### **Aluminum Spool Guns**

• Adds aluminum welding capabilities to MIG welders

MHG5A \$1,450.00

MHG5B \$1,450.00

· For use with MIG220, FM140A & YA212AIND • For use with MM140SL, MM250SL & MM350XL



WELDER & PLASMA CUTTER

TECHNICAL SUPPORT

800-ABC-WELD

#### **Blue-Point® Butane Blow Torch** TORCH4 \$60.95 \$54.85


- Flames reach 2.400° F
- · Great for light gauge silver soldering, brazing, welding and electronic repair



#### **Plasma Cutters**

PLASMA60i \$5,520.00 PLASMA50 \$4,555.00 PLASMA30i \$3,760.00

· Compact torch handle for hard-to-reach areas



Specifications	PLASMA60i	PLASMA50	PLASMA301
Max Output Amps	Adjustable 20 to 55	30 or 50	Adjustable 5 to 25
Cut Thickness	3/4"	1/2"	3/8"
Sever Thickness	1"	3/4"	1/2"
Primary Input	208/230 V AC	208/230 V AC	115 or 230 V AC
Primary Input	40 A	30 A	30 A 115 V or 20 A 230 V
Duty Cycle Rating	60% @ 40 A	40% @ 50 A	60% @ 22 A
Min Compressed Air Req.	68 psi @ 7 CFM	88 psi @ 7 CFM	50 psi @ 7 CFM
Torch Cable Length	18'	18'	12'
Ground Cable Length	18'	18'	12'



### **Auto-Darkening Welding Helmet**

EFPGREENSKL \$369.95 \$332.95

- Features continuous 2" x 4" 4/9-13 Shade external adjustable Auto-Darkening Filter integrated into the 180° passive lens
- External Grind Mode, Shade Sensitivity and Delay controls
- · Lightweight, hi-impact with military grade anti-scratch coating



#### **Auto Darkening Welding Helmet** w/ Grind Feature

EFP2MORBID \$435.00 \$391.50

- · Features sensitivity, delay controls, low battery and grind flash warning
- Automatic on/off with lithium Ion battery
- Articulating headgear for maximum comfort/sizing
- Fast protective lens change system
- 40 square inches of viewing area
- Includes clear shade #4, #9-13

#### Blue-Point® 22-Ton Air Operated Floor Jack

YA1731A

\$885.00 **\$796.50** 

- Adjustable extension screw raises saddle height
- Uses standard shop air (110 psi to 175 psi)



# **Blue-Point** 4-Ton Air/Hydraulic Long Chassis Service Jack

YA660C **\$2,650.00** 

- Hydraulic pump mechanism is operated by handle or foot pedal
- Knob style load release in 42" handle end for precise control
- T-handle provides additional positioning assistance





Blue-Point 1-Ton Wishbone Hydraulic Transmission Jack

YA727B **\$3,135.00** 

For use on bus, truck, farm, automotive and construction vehicles



#### 40" Heavy Duty Adjustable Creepers

JCW75AR (Red) \$270.00 \$243.00 JCW75ABL (Black) \$270.00 \$243.00

• Features four 4" inline swivel casters



#### **40" Heavy-Duty Creepers**

JCW70AR (Red) \$248.00 \$223.20 JCW70ABL (Black) \$248.00 \$223.20

• Features four 4" inline swivel casters



• Adjusts from 14" to 19"

**Adjustable** 

**Chair Back Seat Creepers** 

JCW95AR (Red) \$234.00 **\$210.60** JCW95ABL (Black) \$234.00 **\$210.60** 

### Adjustable Round Seat Creeper

JCW90ABL \$160.00 \$144.00

Adjusts from 14" to 19"

#### Cart Mounted Electric Pressure Washer SEPW1 500USA \$2,400.00

• 2 HP, 1,500 PSI unit

includes 25' hose
• Includes ceramic plunger pump with stainless

steel valves, trigger gun, chemical injection, adjustable pressure, adjustable 0-60° spray nozzle and GFCI 120 V protection with 35-ft. power cord



# **11-Gallon Wet/Dry Shop Vacuum** *YA1009SSA* **\$675.00 \$607.50**

- Features long-life 2 stage motor, EZ dump drain hose and on-board tool storage
- Includes 1.5" wet/dry tool set: hose with swivel end, crevice tool, upholstery tool, round dusting tool, single bend wand, two straight extensions, floor tool, squeegee tool and tool adaptor



#### **Wrecker Gloves**

GLOVE504BL (L, Black) GLOVE504BXL (XL, Black) \$72.50 \$65.25

- Extreme all-over protection
- Cut resistant palm/thumb
- Reflective accents



#### High Visibility Wrecker Gloves GLOVE504HL (L)

GLOVE 504HE (E)

<del>\$72.50</del> **\$65.25** 

 Same as GLOVE504B in "hi-vis" yellow



#### Hand & Tool Cleaning Towels

**≅** 520.43\*

WOD5020 \$20.90 \$18.81

 Contains lanolin and rust preventatives



Fingernail Brush *WOD1000* \$7.60 **\$6.84** 

#### **Impact Gloves**

GLOVE306M (M) GLOVE306L (L) GLOVE306XL (XL) GLOVE306XX (XXL) \$57.00 \$51.30

 Molded rubber knuckles on top of hand



#### **Padded Genuine Leather Gloves**

GLOVE700M (M) GLOVE700L (L) GLOVE700XL (XL)

\$50.95 \$45.85

 Durable synthetic leather palm section with heavy padding reduces vibration from tools



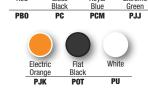
# 12 TOOL STORAGE



#### 73" 17-Drawer Roll Cab

KRA2423 \$6.095.00

- Two 50" extra wide drawers (5" and 3")
- Measures: 73" W x 24" D x 39" H
- Capacity: 31,237 cu. in.





#### EPIQ™ 68" 10-Drawer Roll Cab

KETN682A0 \$11,335.00

- Three extra wide drawers at the top for the most often used tools
- EPIQ™ strength features additional top, bottom and side support
- InPulse™ drawers are easy to open/close and don't drift
- ISO-Ride® 7x2" swivel-lock mag wheels with independent torsion spring suspension roll smooth over rough surfaces
- Measures: 68" W x 30" D x 48" H
- Capacity: 45,147 cu. in.







#### EPIQ™ 37" 6-Drawer SideKIO™ Roll Carts

KEMN361A1 (Stainless Steel Top) \$5,295.00

KEMN361A7 (Bedliner Top) \$5,295.00

- Same 48" height as EPIQ roll cab
- 8" deep top compartment for storage of larger items
- InPulse<sup>™</sup> drawers are easy to open/close and don't drift
- ISO-Ride® 7x2" swivel-lock mag wheels with independent torsion spring suspension roll smooth over rough surfaces
- Six heavy duty drawers hold 227 lb per drawer
- Measures: 37" W x 30" D x 48" H
- Capacity: 6,027 cu. in.





**Blue-Point® Heavy-Duty** Workbench

**BPWORKBENCH** 

\$515.00 **\$463.50** 

• Measures: 60" x 30" x 34"

• Weight Capacity: 1,200 lb.

Limited quantities, Participating Representative only, Offer expires October 31, 2015, Offer cannot be combined with any other trade in or discount. \* Extended Credit (EC) payment example is based on: the purchase price less a trade-in or cash down payment in the amount stated below the payment example with the stated number of payments to be made, and example time price differential charge of 19.8%/yr (may be higher or lower based on credit approval and/or state). Weekly payments are subject to business credit approval. Taxes and costs of financing, e.g. UCC costs extra. See important credit notice below for additional terms and conditions

Important Credit Notice: Please be aware that the weekly payment is an estimate only and may not apply to you. Your actual payment may be different than the estimated financing payment shown. All credit sale cor tracts are subject to approved credit and the terms of the standard Snap-on Credit credit sales contract form. Not all applicants will qualify. Taxes, installation and costs of financing, such as charges for filing UCC statements, are extra. Finance charges begin accruing at contract inception. Weekly payments shown are based on suggested list prices and your price may vary. Terms and finance charge rates may vary and such terms are subject to change without notice. In the event you fail to make payments when due, the terms of the contract will apply and late charges may be due. Please contact us regarding finance terms and restrictions